

Moses & the 10 Plagues Tot Pack

Thanks for stopping by and downloading my Moses & The 10 Plagues Pack. Be sure to download Part 2 & Tot Pack.

These printables are provided *FREE* of charge. Please do share my printables. But please remember that all of my printables are for personal use. You cannot claim these printables or sell them as your own. All the printables and pictures are the property of 3 Dinosaurs.

Please DO

Download the files to your computers and print them off for personal use. Direct people to the blog or site when sharing with others. Give proper credit back to 3 Dinosaurs when blogging about our files.

You May Not

Link directly to the pdf file.

Alter my files in any way.

Store them on your website in any format.

Seek to use these to drive traffic to your site or sell them in any way.

Print off and sell them to others.

Web Site
Facebook
Twitter
RSS
Google +

Please remember this is about being Honest.

I reserve the right to change this policy at any time.

Please read the <u>Terms of Use</u>. If you have any questions please let me know.



Thanks! 3Dinosaurs.com



Graphics: Purchased from Melonheadz Illustrations

Moses & the 10 Plagues Pack Index

Part 1

3-6 - 3 part Cards

7 - Which One Is Different

8 - What Comes Next?

9-10 - Prewriting Practice

11 – Pattern Cards

12-15 - Matching Cards

16-18 – 4 Piece Puzzles

19-20 – 10 Piece Puzzles (1-10, 11-20)

21 - Color by Size

22 - Do the Letter M

23 - M & Moses Letter Tracing Page

24 - Color as you read the story

25-26 - Plagues in Order

27-28 - Beginning Sounds

Part 2

3-6 - Pocket Chart Cards

7-10 - Tracing Beginning Sounds

11-14 – Trace the Word

15-18 - Write the Word

19-36 – Write a Sentence about the Word & picture

37-54 – Trace & Color the picture

Tot Pack

3-8 - Solid Line Prewriting

9-14 - Dashed Line Prewriting

15-16 - Which One is Different

17 – 2 Piece Puzzles

18-20 – Color Moses Book

22-21 – Matching Cards

24-9 Piece Puzzle

25-26 - Roll & Count

27-28 Shape Tracing

29 - Dot the Letter M





































































































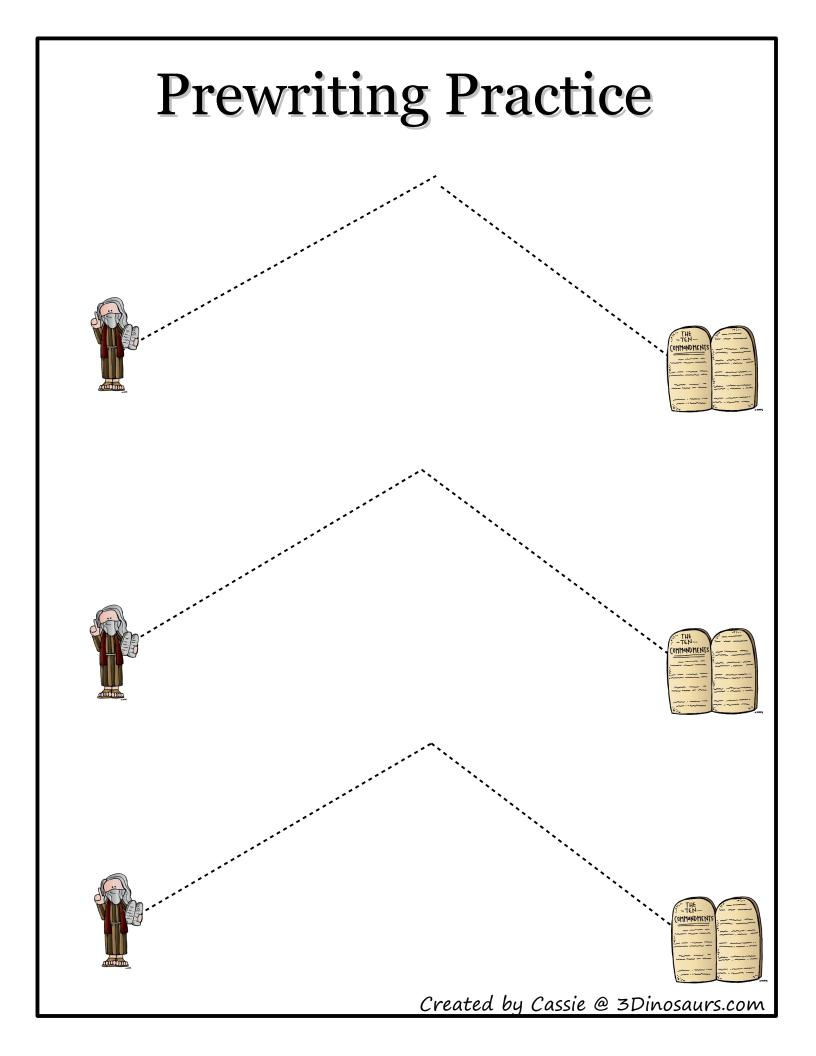


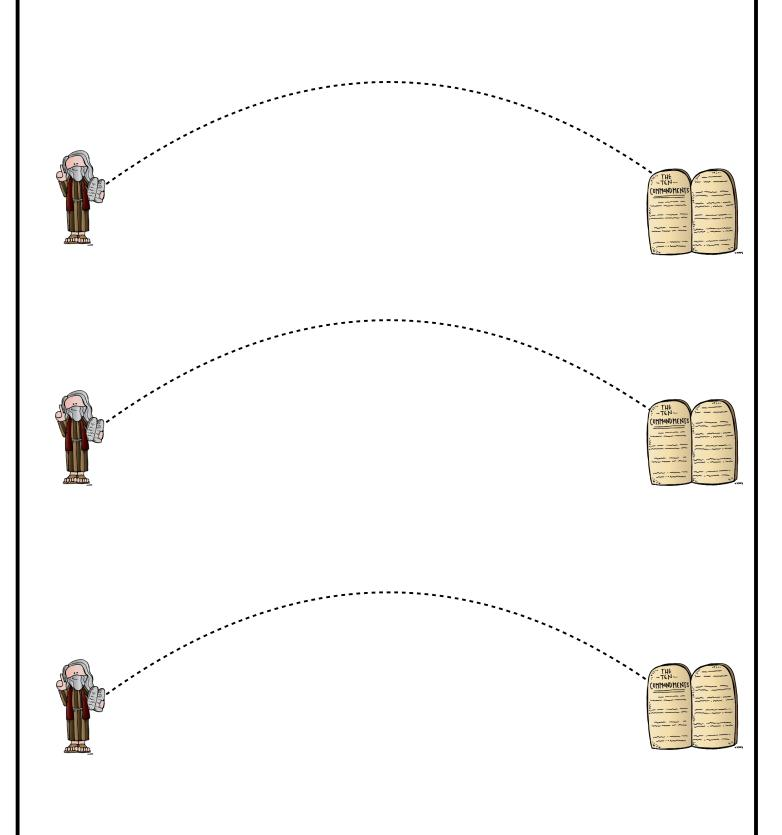






Prewriting Practice Created by Cassie @ 3Dinosaurs.com





Which One is Different?

















Which One is Different?























Color Moses



3Dinosaurs.com



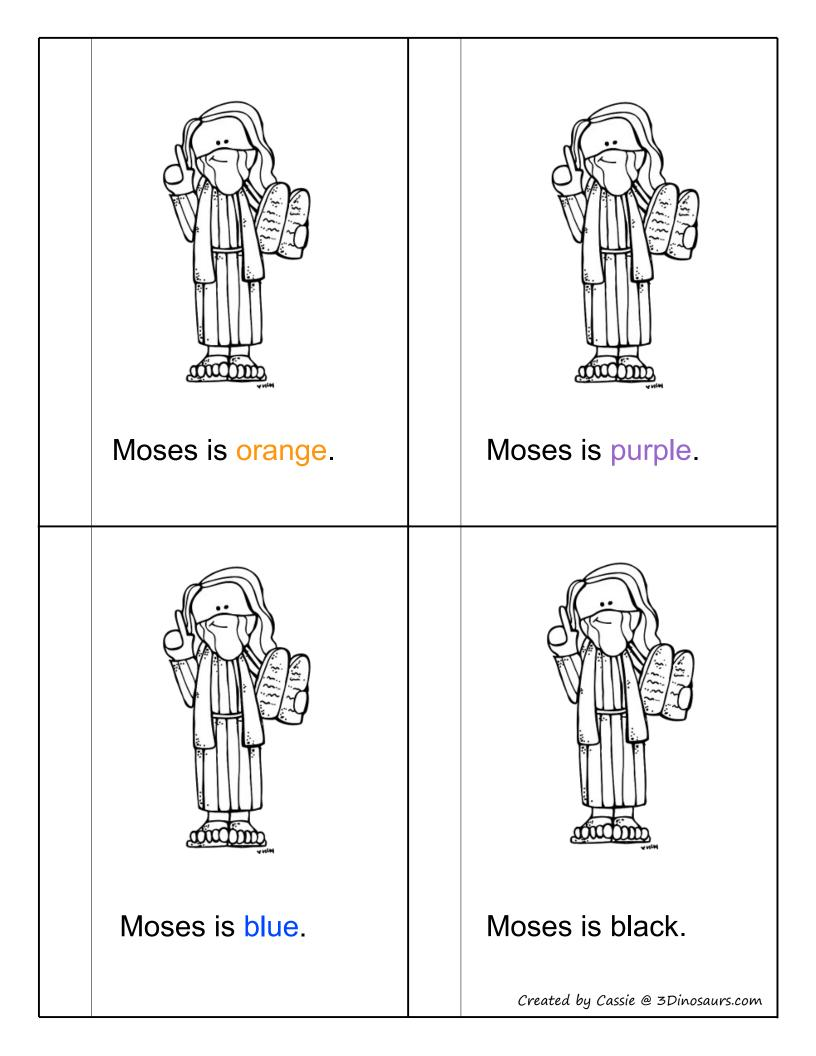
Moses is pink.




Moses is red.



Moses is yellow.





Matching Cards


On the following pages print it out twice. You can cut up both and use as matching cards.


Or leave one as is and let child match the cards to the sheet.




9 Piece Puzzle

On the puzzle page for younger children copy this page twice and use one as a template to help them finish the puzzle.






Created by Cassie @ 3Dinosaurs.com




9 Piece Puzzle



For younger children copy this page twice and use one as a template to help them finish the puzzle.

Cut out and fold to make a dice.



Roll and Count Moses & The 10 Commandments

5				
4				
3				
2				
1				
		CONTROPORTIES CO	9 (

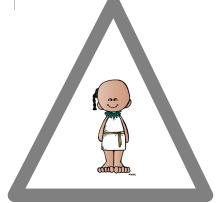
Shape Tracing



circle



Square



triangle



rectangle




oval




diamond



pentagon



hexagon



heart






circle



Square




triangle




rectangle




oval




diamond



pentagon



hexagon



heart

